

HR Excellence in Research at the The John Paul II Catholic University of Lublin (KUL)

Centre for Social and Economic Analysis at KUL

April 2024

Content list



 Survey information 	3
 Target survey group/survey sample 	5
 Implementation of principles and requirements of the European Charter for Researchers and the Code of Conduct for the Recruitment of Researchers at KUL 	10
 Academics' views across different socio-demographic and employee groups 	21

Survey information (1/2)



1.	Survey objectives	 The objective of this survey is to assess the compliance of practices applied at the John Paul II Catholic University of Lublin (KUL) in the field of academic staff recruitment with the principles and requirements of the European Charter for Researchers and the Code of Conduct the Recruitment of Researchers (C&C), based on the opinions shared by the University's academic staff
2.	Survey sample	 Size of the survey sample: N=458 Respondents recruitment: 1) via official e-mail addresses to which an invitation to participate in the survey was sent three times, along with a link to the questionnaire; 2) via the e-KUL platform where an announcement of the study was posted Target group: R1-R4 researchers - KUL's research and research-teaching staff, reserach and technical staff, and doctoral students from the Doctoral School at KUL
3.	Survey tool	 Self-administered online questionnaire (CAWI) The questionnaire includes: 1) a selection question (about the character of employment); 2) a core section of the questionnaire consisting of four main questions with 44 specific questions referring to the recommendations of the European Charter for Researchers and the Code of Conduct for Recruitment of Researchers (C&C), rated by the respondents on a uniform 5-point Likert scale; 3) a demographic information section containing 9 socio-demographic questions and referring to the respondent's experience in the field of research activities



4.	Survey process	 The research project was implemented in several stages based on the following schedule: 1) Operationalisation of the survey and development of the survey tool; 2) Consultations with the project team regarding the survey tool; 3) Testing of the survey tool; 4) Practical conduction of the online survey (CAWI) among the academic staff at KUL; 5) Compilation of the data set; 6) Data analysis; 7) Development of the report
5.	Project schedule	 Operationalisation and preparation of the survey tools/survey organisation: March 2024 Practical conduction of the survey: March-April 2024 Development of the survey report: April 2024
6.	Survey organisation and implementation	 Coordination and Management Team for HR Excellence in Research at KUL Team of the Centre for Social and Economic Analysis (CSEA) at KUL
7.	Report preparation	Head of the CSEA: Dr. Habil. Grzegorz AdamczykContact: grzegorz.adamczyk@casie.pl



Target survey group / survey sample

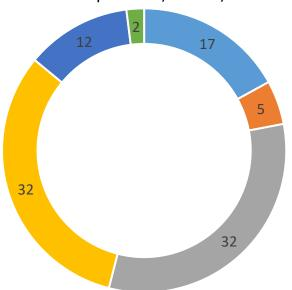


Target survey group

The target survey group was composed of all research employees of the John Paul II Catholic University of Lublin (KUL) engaged in research activities. Therefore, all employees with the following status were invited to participate in the survey: research and teaching staff, research and technical staff, research staff, and doctoral students from the Doctoral School at KUL.

Questionnaire return rate

- At KUL, 784 people were employed in the above-mentioned positions during the survey period. This means that 58% of all
 employees conducting research activities took part in the survey (N=458)
- At the time of the survey, the Doctoral School at KUL had 134 doctoral students. N=21 took part in the survey, which translates into a response rate of 16%.



- Basis: All respondents, N=448, in %
- Research and teaching staff member (R1)
- Doctoral student at the Doctoral School at KUL (R1)

Research and teaching staff member (R2)

 Research and teaching staff member (R3)

 Research and teaching staff member (R4)

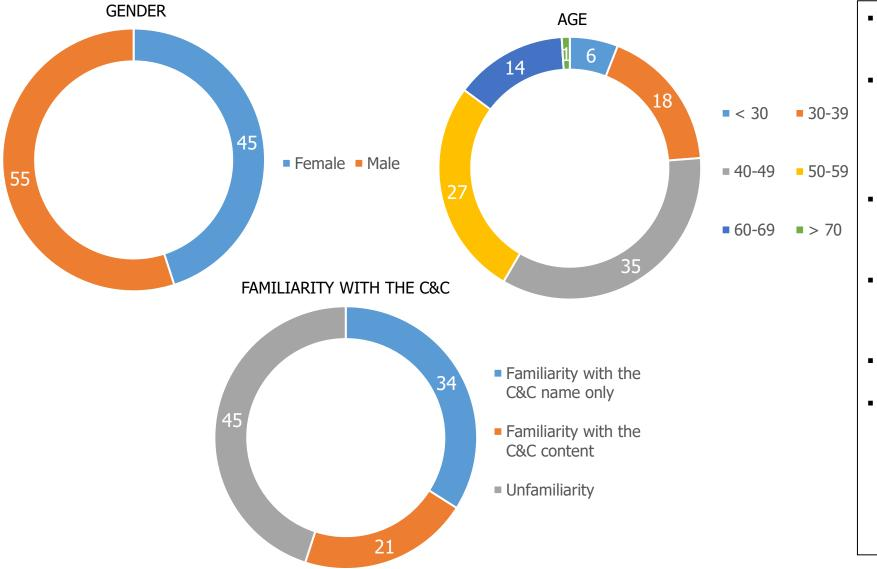
Other

- Research and teaching staff members R2 and R3 form the largest employee group taking part in the survey, with seven out of ten respondents being research and teaching staff members R2 or R3
- Nearly one-fifth of the respondents were research teaching staff members R4
- The shares of the remaining employee groups amounted to the level of 21% of all respondents

Survey sample structure (1/3)



Basis: All respondents, N=458, in %

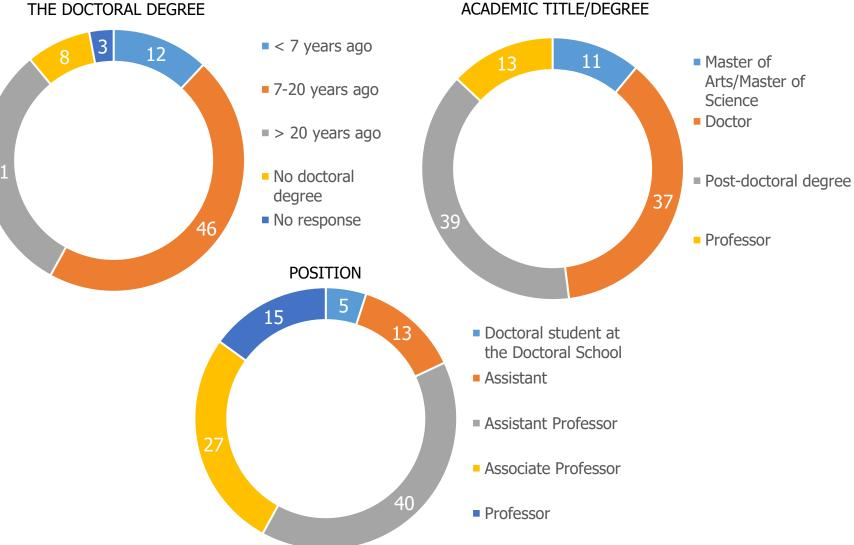


- Not only different employee groups but also different socio-demographic groups were represented in the survey
- Women account for nearly half of all respondents. The gender structure of the survey sample corresponds to the gender structure of the entire population of KUL employees engaged in research activities, 44% of whom are women
- Among the age groups, those between 40 and 59 are the most numerous, accounting for almost two-thirds of all respondents (62%)
- The participation of individuals aged below 30 and over 70 in the survey sample is rather insignificant, corresponding to only 7% of all respondents
- The median age of the respondents is 40-49
- Familiarity with the content of the C&C appears to be limited, being declared by about one-fifth of the academic staff at KUL. About one-third of the respondents have not encountered the C&C so far, slightly more than one-third know the names of the C&C documents but not their content

Survey sample structure (2/3)

Basis: All respondents, N=458, in %

DATE OF OBTAINING THE DOCTORAL DEGREE



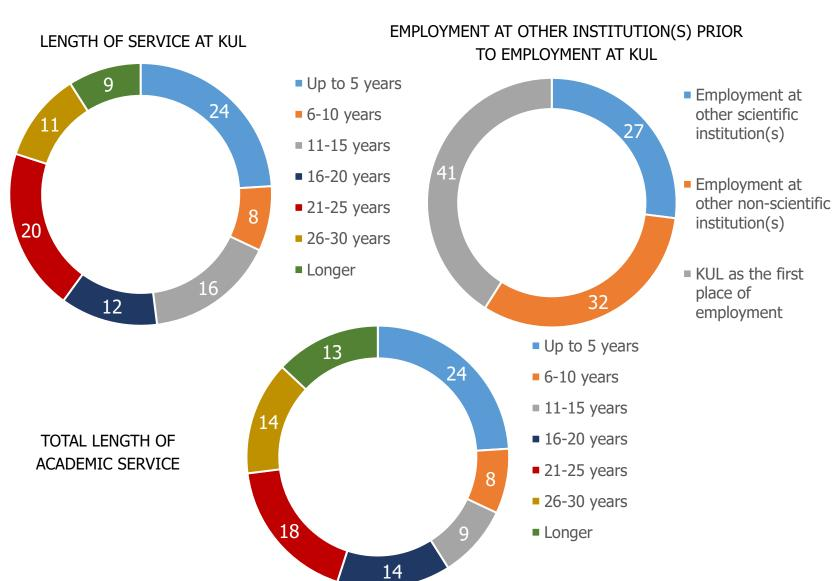


- Overall, above one-tenth of all respondents are junior academic staff members, i.e., those who obtained their doctoral degree no earlier than seven years ago
- More than four-fifths of all respondents (85%) no longer qualify as junior academic staff members. Nearly half of the respondents obtained their doctoral degree 7-20 years ago, and nearly one-third did so more than 20 years ago
- The most numerous group of respondents includes post-doctoral degree holders, i.e., nearly two-fifths of all respondents. The second most numerous group includes doctors, i.e., more than one-third of all respondents
- In terms of the position occupied, the most numerous group of respondents is composed of assistant professors (two-fifths of all respondents) and associate professors (more than onefourth of all respondents)

Survey sample structure (3/3)



Basis: All respondents, N=458, in %



- The median length of service at KUL is between 11 and 15 years, while the total median length of academic service is between 21 and 25 years
- Overall, one-fourth of all respondents have recorded a length of service at KUL of up to 5 years, and one-fourth between 6 and 15 years. A length of service between 16 and 25 years has been reported by almost one-third respondents. One-fifth of all respondents have reported a length of service at KUL longer than 25 years
- For about two-fifth of the respondents, employment at KUL was their first employment. Of the remaining respondents, the majority worked at other non-research institutions prior to their employment at KUL (one-third of all respondents). Just over onefourth of the respondents worked at other research institutions before their employment at KUL
- Overall, one-fourth of the respondents have reported a total length of academic service of up to 5 years, almost one-fifth between 6 and 15 years, and one-third 16-25 years. Over onefourth of all respondents have reported a length of academic service longer than 25 years

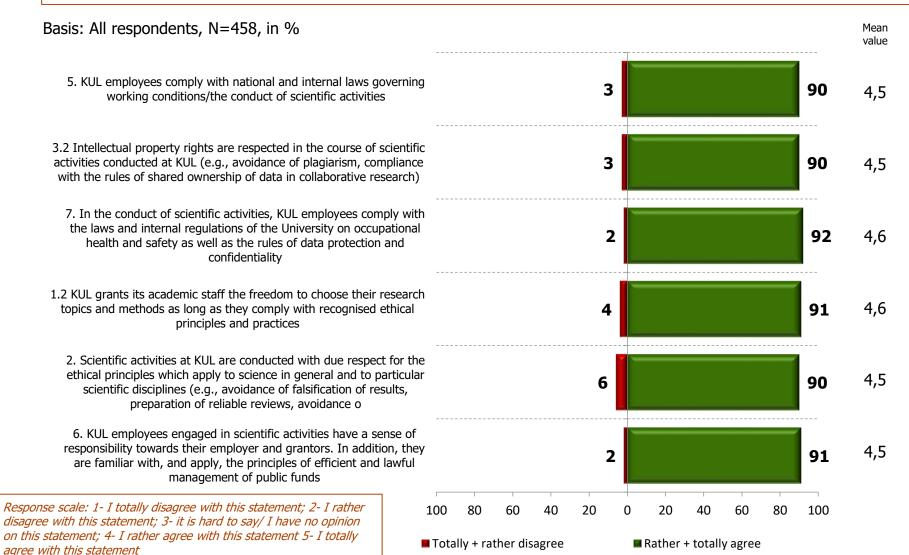


Implementation of the C&C at KUL

Ethical and professional aspects of research activities (1/2)

CASIE Centrum Analiz Społecznych i Ekonomicznych

P2. Below are 13statements describing various ethical and professional aspects of conducting research activities at KUL. Please indicate the extent to which you agree or disagree with them, given your experience collected to date.

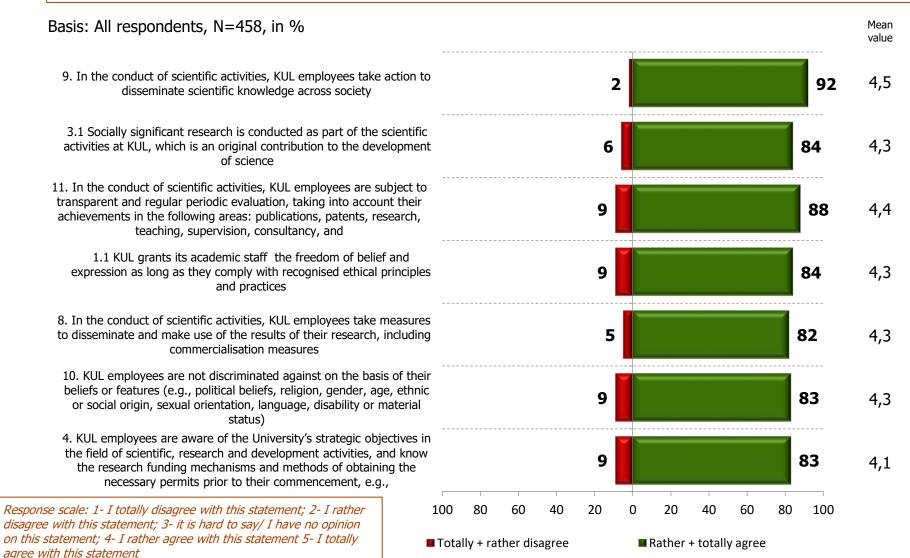


- Nine-tenth of KUL employees agree to some extent with a statement that KUL employees comply with the laws governing the conduct of research activities (contractual and legal obligations), respect intellectual property rights (professional responsibility), and comply with laws and regulations on occupational health and safety, data protection and confidentiality (good practice in research)
- About nine-tenths of KUL employees believe that the University ensures the freedom of choice of research topics and methods (freedom of research), and that employees conduct their research activities with due respect for ethical principles (ethical principles), and have a sense of responsibility towards their employer and grantors, applying the principles of efficient and lawful management of public funds (responsibility)

Ethical and professional aspects of research activities (2/2)



P2. Below are 13 statements describing various ethical and professional aspects of conducting research activities at KUL. Please indicate the extent to which you agree or disagree with them, given your experience collected to date.



- About nine-tenth of KUL employees agree to some extent with a statement that KUL employees take action to disseminate research knowledge across society (social commitment) and undergo transparent and regular periodic evaluation (employee evaluation system)
- More than four-fifth of KUL employees agree to some extent with a statement that KUL conduct socially significant research that is an original contribution to the development of science (professional responsibility)
- Over four-fifths of KUL employees believe that the University provides the freedom of belief and expression (freedom to conduct research), that employees are not discriminated against on the basis of their beliefs or features (non-discrimination), and that measures are taken to disseminate and make use of the results of their research (dissemination, use of results)
- According to more than four-fifths of the respondents, KUL employees are aware of the University's strategic objectives and know the research funding mechanisms (professional approach)

Working conditions at KUL (1/2)

aaree with this statement



P4. Below are additional 15 statements describing various aspects of working conditions at KUL. Please indicate the extent to which you agree or disagree with them, given your experience collected to date.

Basis: All respondents, N=458, in % 25. KUL provides stable employment conditions (conclusion of permanent employment agreements and fixed-term employment 87 7 agreements in compliance with the applicable laws) 29. KUL enables and supports the mobility of its employees conducting scientific activities, including geographic mobility (in the country and 5 83 abroad), inter-sector mobility, interdisciplinary mobility, virtual mobility (via the Internet) and mobility bet 35. In the conduct of scientific activities, KUL employees have their representatives in all major information, consultation and decision-7 76 making bodies of KUL 31. KUL offers proper legal protection for its academic staff at each 76 stage of their career, in terms of intellectual property rights and 6 copyright 24. KUL provides its employees with working conditions that allow them to reconcile family and professional life, to have children, and to 10 78 pursue their professional careers, including flexible working hours, part-time and remote work options, sabbatical I 32.1. KUL is positive about the achievements of scientific groups and 78 takes into account co-authored works in the evaluation of their 9 members' output in proportion to their actual contribution 32.2. KUL provides suitable conditions for researchers, especially younger ones, to exercise the right to have their co-authorship 79 4 recognised and to publish their research results independently of their scientific supervisors Response scale: 1- I totally disagree with this statement; 2- I rather 80 40 20 40 80 100 100 60 20 60 disagree with this statement; 3- it is hard to say/ I have no opinion on this statement; 4- I rather agree with this statement 5- I totally

- Totally + rather disagree
- Rather + totally agree

 Almost nine-tenth of KUL employees agree to some extent with a statement that KUL provides stable employment conditions (stability and permanent employment)

Mean value

4,3

4.3

4.1

4,2

4,1

4,1

4.2

- More than four-fifth of KUL employees agree with the statement that KUL enables and supports employee mobility in various dimensions (mobility value)
- About three-fourths of the respondents agree that KUL employees have their representatives in all major bodies of the University (hence, they can influence decisionmaking bodies), and that KUL offers proper legal protection for academic staff in terms of intellectual property rights (intellectual property rights)
- Slightly more than three-fourths of KUL employees claim that KUL provides its employees with working conditions that allow them to reconcile family and professional life (working conditions), that it is positive about the achievements of groups of employees (coauthorship), and that it provides suitable conditions for researchers, especially younger ones, to exercise the right to have their coauthorship recognised and to publish their research results independently of their supervisors (co-authorship)

Working conditions at KUL (2/2)

CASIE Centrum Analiz Społecznych i Ekonomicznych

P4. Below are additional 15 statements describing various aspects of working conditions at KUL. Please indicate the extent to which you agree or disagree with them, given your experience collected to date.

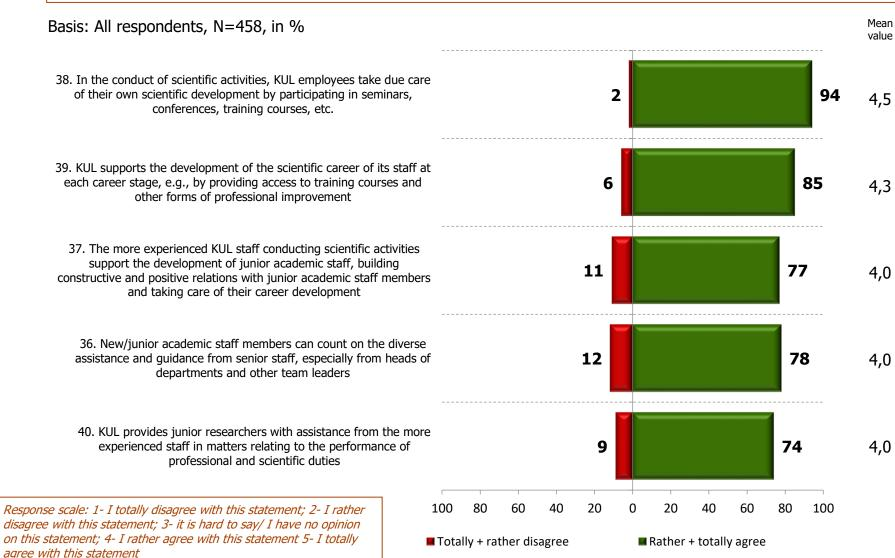
Mean Basis: All respondents, N=458, in % value 22. In the conduct of scientific activities, KUL employees are 4,1 13 78 recognised as professionals and are treated as such by their employer 28. The rules binding at KUL oblige heads of departments and other 4,0 team leaders to support the development of their subordinates at each 12 76 career stage 27. KUL takes measures to ensure gender balance in all bodies 4,0 comprising its organisational structure, without compromising the 7 72 applicable quality and qualification criteria 30. KUL offers access to career counselling through the Careers Centre 6 73 4,1 and assistance in finding jobs at each career stage 23. KUL provides employees conducting scientific activities with 21 69 3.7 appropriate infrastructural conditions for research KUL takes measures to maintain proper balance between research and teaching activities, especially for junior academic staff, i.e., 17 68 3,8 teaching activities pursued by academic staff are no impediment to... 34. There are adequate procedures in place at KUL for filing complaints and appeals to resolve conflicts and disputes arising at the 10 70 4,0 workplace 26. KUL offers attractive remuneration conditions to its staff at each 19 70 3.7 career stage, including all benefits applicable under the law Response scale: 1- I totally disagree with this statement; 2- I rather 80 80 100 60 40 20 40 60 100 disagree with this statement; 3- it is hard to say/ I have no opinion on this statement; 4- I rather agree with this statement 5- I totally Totally + rather disagree Rather + totally agree agree with the statement

- Nearly three-fourths of KUL employees agree to some extent with a statement that KUL employees are recognised as professionals and are treated as such by their employer (professional recognition), and that the rules binding at KUL oblige heads of departments to support the development of their subordinates (research career development)
- Nearly three-fourths of the respondents believe that KUL takes measures to ensure gender balance in its organisational structure (gender balance), as well as offers access to career counselling and provides employees with appropriate infrastructural conditions for research (research environment)
- More than two-thirds of the respondents claim that KUL also takes measures to maintain proper balance between research and teaching activities (teaching), that there are adequate procedures in place at the University for resolving conflicts and disputes arising at the workplace (complaints and appeals), and that KUL offers attractive remuneration conditions to its staff (financing and remuneration)

In-service training at KUL



P5. Below are additional 5 statements describing various aspects of in-service training prospects at KUL. Please indicate the extent to which you agree or disagree with them, given your experience collected to date.

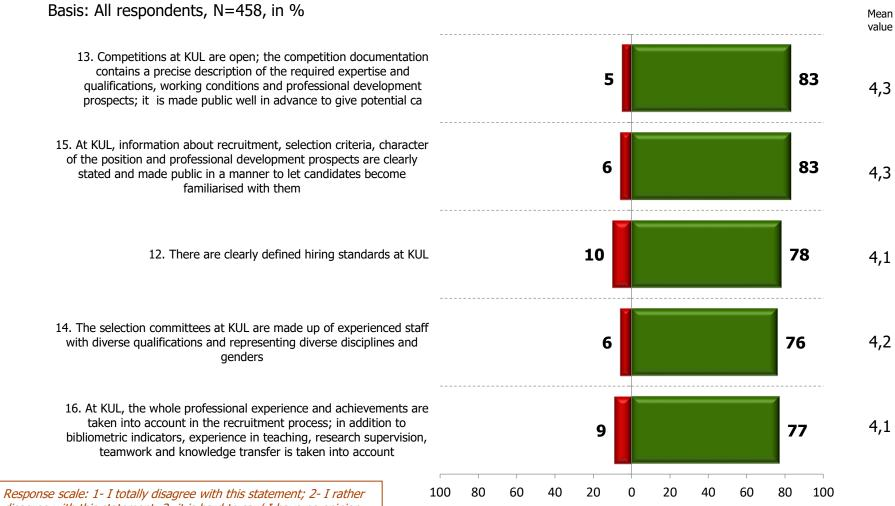


- More than nine out of ten KUL employees agree to some extent with a statement that KUL employees take due care of their own research development by participating in seminars, conferences, training courses, etc. (continuing professional development)
- More than four-fifths of KUL employees believe that KUL supports the development of the research career of its staff (access to research training and opportunities for continuous development in various forms)
- Slightly more than three-fourths of the respondents claim that the more experienced KUL staff support the development of junior academic staff (supervision and management responsibilities), and that new/junior academic staff members can count on the assistance and guidance from senior staff (relationship with research supervisors)
- About three-fourths of KUL employees believe that the University provides junior researchers with assistance from the more experienced staff (research supervision), and that information on development opportunities is readily available at KUL

Recruitment and staff selection at KUL (1/2)

CASIE Centrum Analiz Społecznych i Ekonomicznych

P3. Below are additional 10 statements describing various aspects of recruitment and staff selection at KUL. Please indicate the extent to which you agree or disagree with them, given your experience collected to date.



■ Totally + rather disagree

Rather + totally agree

 More than four-fifths of KUL employees agree to some extent with a statement that competitions at KUL are open, and that the competition documentation is precise and is made public well in advance (recruitment – the Code), and that information about recruitment, its criteria and conditions of employment are clearly stated and easily accessible (transparency)
 Slightly more than three fourths of

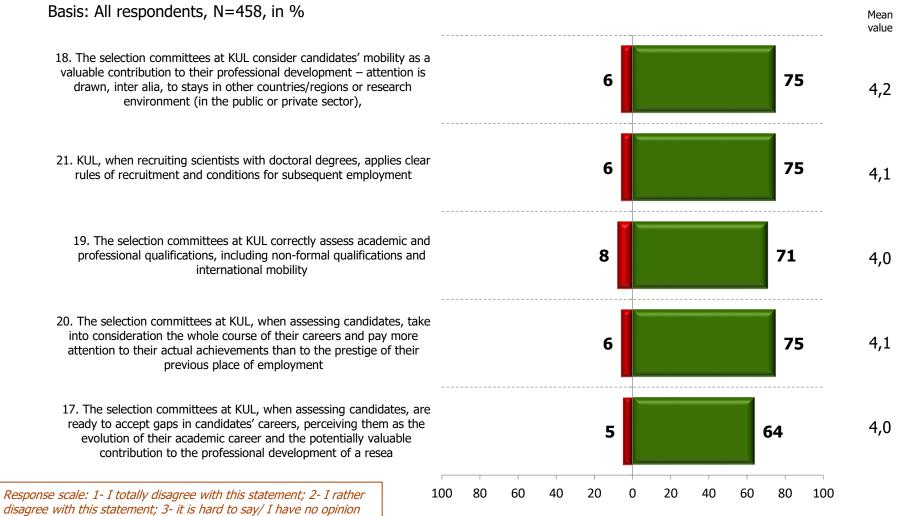
 Slightly more than three-fourths of the surveyed staff believe that there are clearly defined hiring standards at KUL (recruitment), that the selection committees are made up of experienced staff (staff selection), and that the whole professional experience is taken into account in the recruitment process (assessment of accomplishments)

Response scale: 1- I totally disagree with this statement; 2- I rather disagree with this statement; 3- it is hard to say/ I have no opinion on this statement; 4- I rather agree with this statement 5- I totally agree with this statement

Recruitment and staff selection at KUL (2/2)



P3. Below are additional 10 statements describing various aspects of recruitment and staff selection at KUL Please indicate the extent to which you agree or disagree with them, given your experience collected to date.



on this statement; 4- I rather agree with this statement 5- I totally Totally Totally + rather disagree

agree with this statement

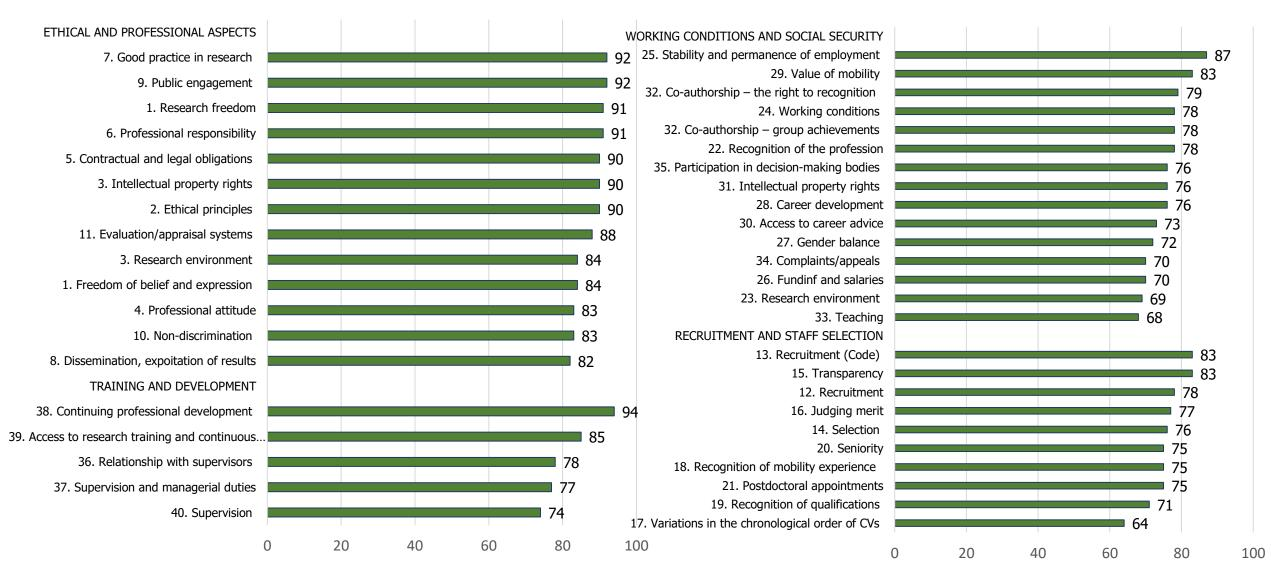
Rather + totally agree

Three-fourths of employees claim that the selection committees at KUL consider candidates' mobility as a valuable contribution to their professional development (recognition of mobility experience), that KUL, when recruiting scientists with doctoral degrees, applies clear rules of recruitment and conditions for subsequent employment (positions for scientists with doctoral degrees), and that the selection committees at KUL are ready to accept gaps in candidates' careers (deviations from the chronological order of their CVs) in the assessment process

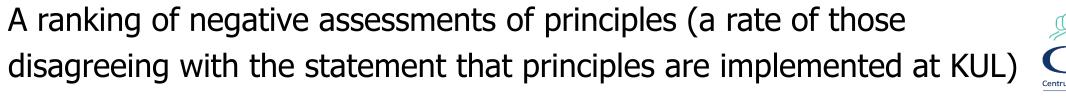
- Over two-thirds of the respondents claim that the selection committees at KUL correctly assess academic and professional qualifications (recognition of qualifications)
- Nearly two-thirds of the staff believe that the selection committees at KUL, when assessing candidates, they take into consideration the whole course of their careers and pay attention to their actual achievements (length of service)

A ranking of positive assessments of principles (a rate of those agreeing with the statement that principles are implemented at KUL)

Basis: All respondents, N=458, in %



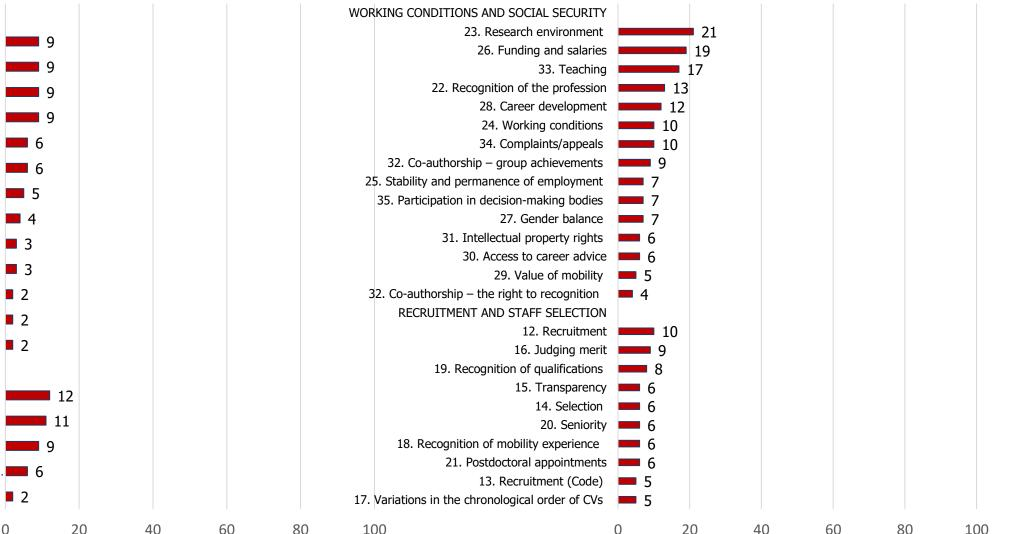
CASIE Centrum Analiz Społecznych i Ekonomicznych





Basis: All respondents, N=458, in %

ETHICAL AND PROFESSIONAL ASPECTS





Mean values for individual aspects of conducting research activities

Basis: All respondents, N=458, in %

Professional

	Ethical and professional aspects	Working conditions at KUL	1
	Positive assessment: 88% Negative assessment: 5% (mean values)	Positive assessment: 76% Negative assessment: 10% (mean values)	
improvement	Positive assessment: 82% Negative assessment: 8% (mean values)	Positive assessment: 76% Negative assessment: 7% (mean values)	Recruitment and staff selection process





Academics' views across different socio-demographic and employee groups

Methodological remarks



Analysis objectives

• The principal objective of this part of the analysis is to check whether positive assessments of particular aspects of conducting research activities at KUL prevail also in the key socio-demographic groups (gender, age groups: under 40, 40-49, 50-59, and 60 or more) and employee groups (academic degree: MA, doctor, post-doctoral, professor; position: assistant, assistant professor, associate professor, professor; length of service at KUL: up to 5 years, 6-15 years, 16-25 years and 26 years or more; junior employee status - up to 7 years following doctoral studies)

• An additional objective is to determine the extent to which KUL employees representing the various socio-demographic and employee groups differ from one another in terms of the evaluated aspects of conducting research activities

How to read and interpret the results?

• The tables feature a comparison of the results representing the entire population of academic staff of KUL (the "total" column) with the results obtained for individual socio-demographic and employee groups

• For individual socio-demographic and employee groups, only those results are presented which differ significantly from the mean values for the entire population of KUL employees, i.e., by at least about 10 percentage points

• The cells of the table marked in green feature the results that are significantly higher than the result for the entire population of KUL employees, while those marked in red contain the results that are significantly lower than the result for the entire population of KUL employees

• Therefore, a green cell means that a given socio-demographic or employee group more often assessed a given aspect of conducting research activities in a positive way than an average academic staff member at KUL, while a red cell means that members of a given socio-demographic or employee group were less likely to assess a given aspect of conducting research activities in a positive way than an average academic staff member at KUL

Summary of analysis results (1/2)



General conclusions

- Generally, younger employees express more critical opinions than older employees. This difference applies to younger and older employees, both in terms of age and academic degree
- Younger employees are more critical than older ones in relations to many aspects, especially in the field of training and development, working conditions and social security, as well as recruitment and staff selection

Socio-demographic groups

- Compared with men, women are more critical in their assessments of certain aspects of the conduct of academic activities at KUL. This is especially true for the following aspects: relationship with supervisors, supervision and managerial duties, supervision, research environment, working conditions. However, men rate thing much better than women supervision and managerial duties and research environment
- Representatives of the younger age group (below 40) are significantly more critical in their assessments of certain aspects of the conduct of research activities than those in the oldest age group (60 or more). Compared with the overall employee population, those in the youngest age group are more critical of the following aspects: research environment, supervision and managerial duties, complaints/appeals, recruitment (code), and seniority. However, employees from the oldest age group, compared to the entire population of KUL employees, more often express positive opinions about most of the examined aspects: dissemination, exploitation of results, relationship with supervisors, supervision and managerial duties, supervision, recognition of the profession, research environment, working conditions, stability and permanence of employment, funding and salaries, carrer development, value of mobility, access to career advice, intellectual property rights, co-authorship group achievements, co-authorship the right to recognition, teaching, complaints/appeals, participation in decision-making bodies, selection, transparency, judging merit, variations in the chronological order of CVs, recognition of mobility experience, recognition of qualifications, seniority, and postdoctoral appointments



Employee groups

- Employees with a professor's degree have more positive views of some aspects of the conduct of academic activities than an average academic staff member at KUL. This applies to such aspects as freedom of belief and expression, relationship with supervisors, supervision and managerial duties, supervision, research environment, career development, postdoctoral appointments. Employees without doctor degree are definitely more critical. They asses some aspects below the average: research environment, intellectual property rights, good practice in research, public engagement, supervision and managerial duties, continuing professional development, access to research training and continuous development, working conditions, stability and permanence of employment, funding and salaries, gender balance, value of mobility, co-authorship group achievements, complaints/appeals, recruitment, recognition of qualifications, seniority, postdoctoral appointments
- Employees hired in assistant or professor position asses certain aspects of conducting research activities more positively, compared with the whole population of academic staff at KUL, i.e., ethical principles, evaluation/appraisal systems, recognition of the profession, research environment, stability and permanence of employment, intellectual property rights, teaching, participation in decision-making bodies, transparency, judging merit, recognition of mobility experience (assistants); freedom of belief and expression, relationship with supervisors, supervision and managerial duties, supervision, research environment, career development, co-authorship the right to recognition, complaints/appeals, variations in the chronological order of CVs, postdoctoral appointments (professors). An exception concerns the research environment; this aspect is less frequently assessed in a positive way by assistants, compared with an average score for all academic staff at KUL
- Junior researchers are more critical than their colleagues about research environment, supervision and managerial duties, and seniority. They asses some aspects ore positive than their colleagues: access to research training and continuous development, co-authorship – group achievements, recruitment (code), and postdoctoral appointments

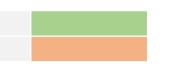
Positive assessments of various ethical and professional aspects in socio-demographic and staff subgroups



in %

Criterion	Total	Gender	Age (y.o.)	Academic degree	Position	Length of service at KUL (yrs.)	Junior employee status
1_1. Freedom of belief and expression	84%			Professor – 95%	Professor – 94%		
1_2. Research freedom	91%						
2. Ethical principles	90%				Assistant – 100%		
3_1. Research environment	84%		<40 - 71% 50-59 - 93%	MA – 74%	Assistant – 75%	>25 - 94%	Yes – 70%
3_2. Intellectual property rights	90%			MA – 80%			
4. Professional attitude	83%						
5. Contractual and legal obligations	90%						
6. Professional responsibility	91%						
7. Good practice in research	92%			MA – 80%			
8. Dissemination, exploitation of results	82%		60+ - 93%				
9. Public engagement	92%			MA – 82%			
10. Non-discrimination	83%						
11. Evaluation/appraisal systems	88%				Assistant – 97%		

Result significantly higher than the average Result significantly lower than the average



Positive assessments of various professional improvement aspects in socio-demographic and staff subgroups



in %

Criterion	Total	Gender	Age (y.o.)	Academic degree	Position	Length of service at KUL (yrs.)	Junior employee status	
			40-49 – 69%	Professor – 89%	Professor — 88%	Professor — 88%	5-15 – 69%	
36. Relationship with supervisors	78%	Women – 67%	60+ - 90%				<25 - 89%	
		Women – 65%	<40 - 66%	MA – 64%	Professor — 88%			
			40-49 – 68%			<25 – 95%	Yes – 68%	
37. Supervision and managerial duties	77%			Professor — 89%				
		Men – 87%	50-59 – 90%					
			60+ - 91%					
38. Continuing professional development	94%			MA – 82%				
39. Access to research training and continuous development	85%			MA – 72%			Yes – 95%	
40 Supervision	Supervision 74% Women - 64% 40-49 - 64% Professor - 87% 60+ - 88%	Drofossor 970/	< DE 970/					
		Vomen – 64%	women – 0 4 %	60+ - 88%		Professor – 87%	<25 – 87%	

Positive assessments of various aspects of working conditions in socio-demographic and staff subgroups



in %

Criterion	Total	Gender	Age (y.o.)	Academic degree	Position	Length of service at KUL (yrs.)	Junior employee status
22. Recognition of the profession	78%		60+ - 87%		Assistant – 87%		
23. Research environment	69%	Women - 58%	60 1 900/	Professor – 81%	Assistant – 85%		
23. Research environment	69%	Men – 78%	60+ - 80%	Professor – 81%	Professor – 82%		
24. Working conditions	78%	Women – 69%	60+ - 90%	MA – 68%			
25. Stability and permanence of employment	87%		60+ - 96%	MA – 72%	Assistant – 98%		
26. Funding and salaries	70%		60+ - 80%	MA – 52%			
27. Gender balance	72%			MA – 52%			
			40-49 – 66%				
28. Career development	76%		50-59 – 85%	Professor – 89%	Professor – 90%	<25 - 85%	
			60+ - 87%				
29. Value of mobility	83%		60+ - 93%	MA – 70%			
30. Access to career advice	73%		60+ - 90%				
31. Intellectual property rights	76%		60+ - 86%		Assistant – 87%	<25 - 85%	
32_1. Co-authorship – group achievements	78%		60+ - 87%	MA – 66%			Yes – 89%
32_2. Co-authorship – the right to recognition	79%		60+ - 88%		Professor – 88%		
33. Teaching	68%		60+ - 77%		Assistant – 79%		
			<40 - 58%				
34. Complaints/appeals	70%		50-59 – 80%	MA – 54%	Professor – 79%	<25 – 79%	
			60+ - 84%				
35. Participation in decision-making bodies	76%		60+ - 90%		Assistant – 85%		

Positive assessments of various aspects of recruitment and staff selection in socio-demographic and staff subgroups



in %

Criterion	Total	Gender	Age (ky.o.)	Academic degree	Position	Length of service at KUL (yrs.)	Junior employee status
12. Recruitment	78%			MA – 68%			
13. Recruitment (Code)	83%		<40 - 74%				Yes – 91%
14. Selection	76%		60+ - 88%			5-15 – 67%	
14. Selection	70%		00+ - 00%			<25 - 85%	
15. Transparency	83%		60+ - 94%		Assistant – 92%		
16. Judging merit	77%		60+ - 93%		Assistant – 87%		
17. Variations in the chronological order of CVs	64%		60+ - 80%		Professor – 75%		
18. Recognition of mobility experience	75%		60+ - 87%		Assistant – 84%		
19. Recognition of qualifications	71%		60+ - 88%	MA – 62%		<25 - 80%	
20 Conjority	7504		<40 - 66%	MA E90/		-DE 940/	Voc 50%
20. Seniority75%		60+ - 90%	MA – 58%		<25 – 84%	Yes – 50%	
21. Postdoctoral appointments 75%	7504		60+ - 91%	MA – 56%	Drofoscor 970/		Voc 960/
	Professor – 89%	Professor – 87%		Yes – 86%			



Thank you for your attention!

Centre for Social and Economic Analysis (CASiE) KUL Al. Racławickie 14, 20-950 Lublin (Poland) www.casie.pl; www.kul.pl